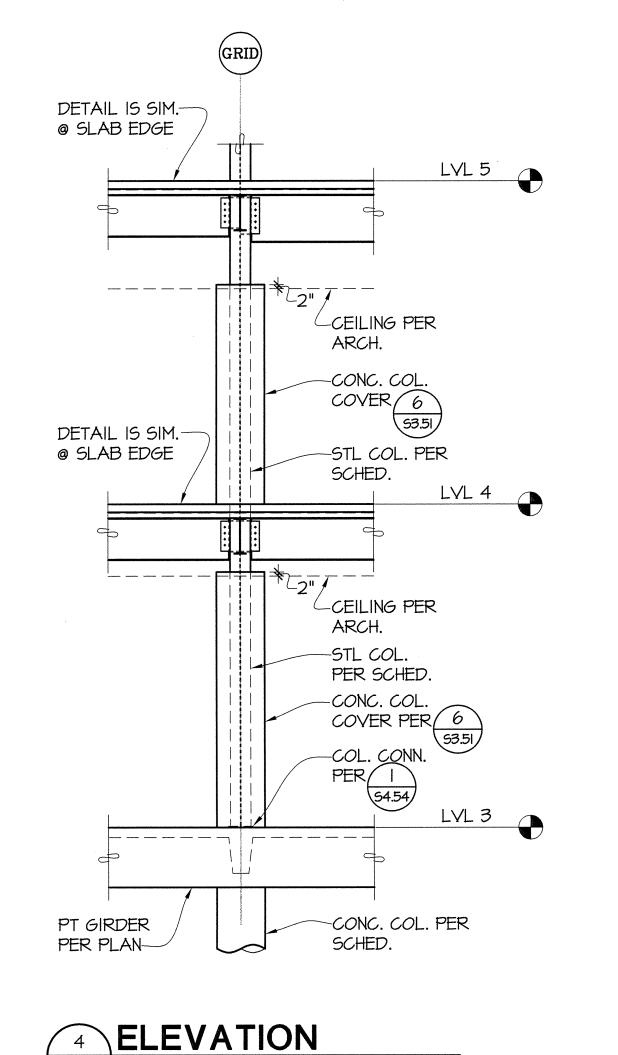
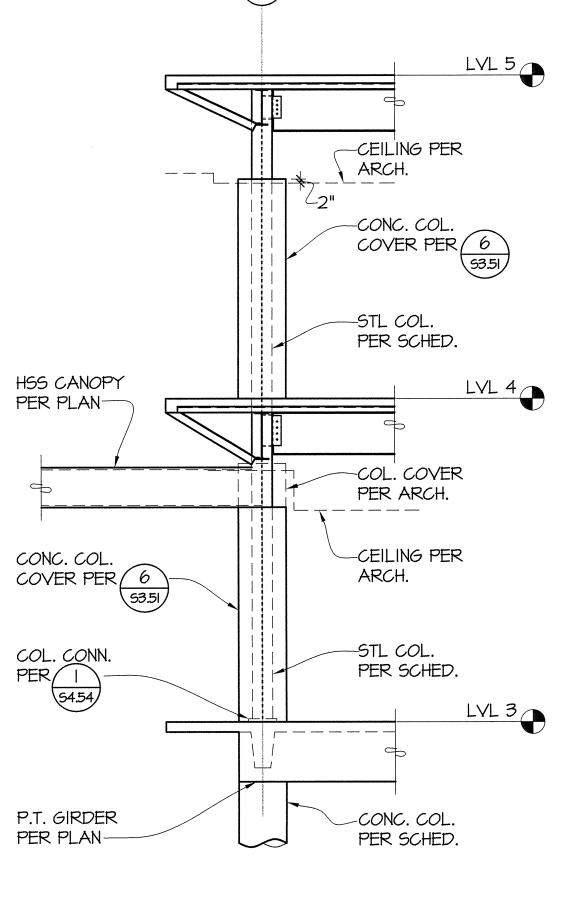


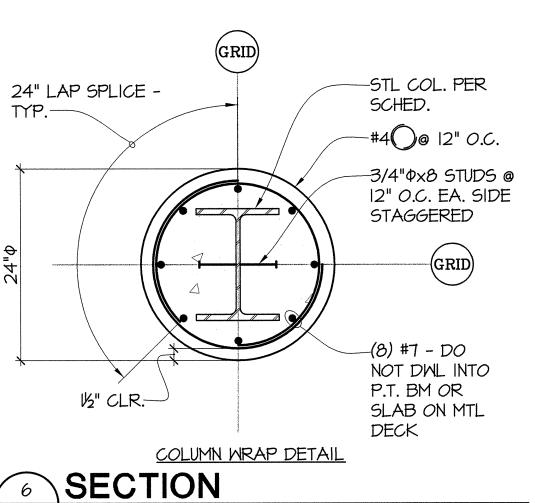
2 SECTION 53.51 |"=1'-0"

−24"Ф *CO*L. ABOVE LAP VERT. COL. REINF. 2'-8" MIN. CONC. JOIST EA. SIDE — 24"x24" COL. BELOW -**SECTION**



53.51 1/4"=1'-0"






5 ELEVATION S3.5I |/4"=|'-0"

53.51 | | = | '-0"

53.51 |"=1'-0"

GIFFIN • BOLTE • JURGENS p.c. 815 S.W. SECOND AVENUE · PORTLAND, OREGON 97204 (503) 223-0992 www.gbjarch.com FAX (503) 294-3961



MultiCare 🕰

EMERGENCY DEPARTMENT & CANCER CENTER EXPANSION

TACOMA, WASHINGTON

COLUMN SCHEDULE AND DETAILS